Global Progress Report: Addressing TB/HIV and Implementation of Collaborative Activities

Professor Diane Havlir
Chair, HIV/TB Working Group
University of California
San Francisco, USA

Presented on behalf of Haileyesus Getahun and the HIV/TB Working Group of the WHO/STOP TB Partnership

Overview

- TB is lead killer in HIV patients AND HIV is major challenge for TB control efforts
- In 2004, WHO STOP TB and HIV/AIDS
 published Policy on Collaborative TB/HIV
 Activities --to break down barriers and address
 this problem
- What progress has been made and how can we do better?

The Global Burden of TB - 2004-2010



Estimated number of

cases

Estimated number of deaths

All forms of TB 2010

8.8 million

(range: 8.5-9.2 million)

All forms of TB 2004

9 million

(range: 8.5 –9.5 million)

HIV-associated TB 2010

1.1 million (13%)

(range: 1.0-1.2 million)

HIV-associated TB 2004

1.1 million (12%)

(range: 0.99-1.2 million)

1.1 million*

(range: 0.9-1.2 million)

1.3 million*

(range: 1.1-1.5 million)

350,000

(range: 320,000-380,000)

490,000

(range: 460,000-520,000)

Organization

HIV TB cases 1) still a large proportion of TB cases, 2) associated with disproportionate number of deaths 3) should be preventable

excludina deaths amona PLHIV

Key Components to HIV/TB Response from WHO Policy

REDUCE MORTALITY

PREVENT TB

HIV Testing

Antiretroviral Therapy

Intensified TB Case Finding Isoniazid Preventive Therapy

ART for Prevention

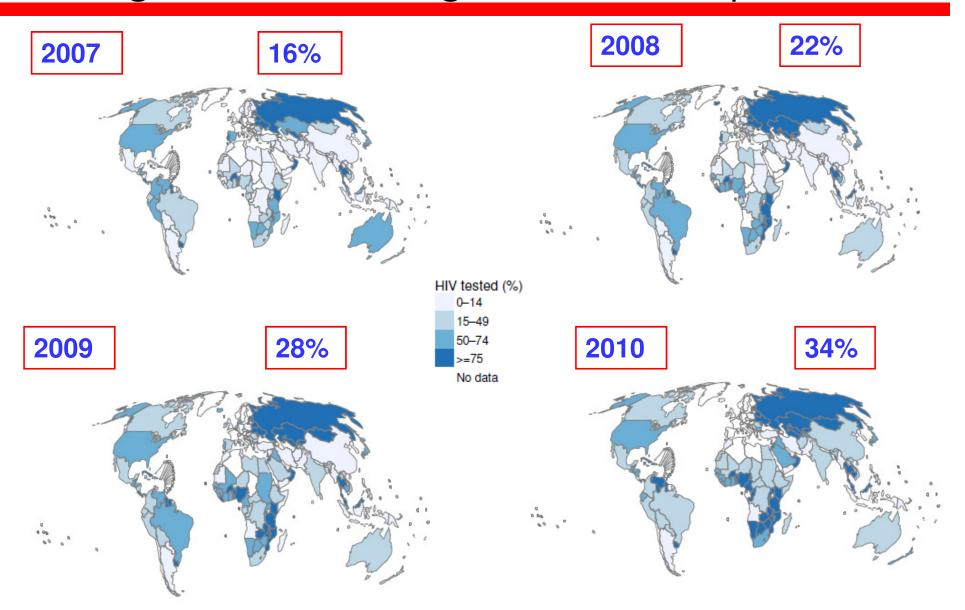
Country Policy, Infection Control, Diagnostics

HIV testing: Policy

 Routine HIV testing should be offered to all patients with presumptive and diagnosed TB

 Partners of know HIV-positive TB patients should be offered voluntary HIV testing and counselling with mutual disclosure

Progress of HIV testing for notified TB patients



HIV Testing—Select Regions

REGION	2004 PERCENT	2010 PERCENT	
	OF TB CASES of TB CASE		
	HIV TESTED	HIV TESTED	
GLOBAL	3%	34%	
WPRO	0.6%	19%	
SEARO	0.01%	23%	
AFRO	4%	59%	

Global Plan 2015 targets: 100% of notified TB patients

HIV testing scale up

- No technical excuse not to do: Rapid, simple, inexpensive test for HIV
- Countries need to determine best way to motivate HIV testing for all TB patients
- Different approaches for different countries

STRATEGIES

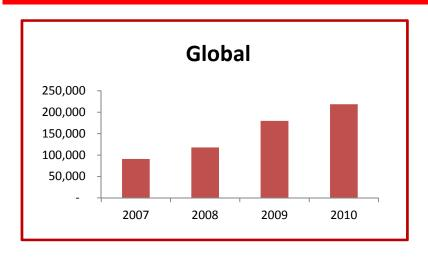
- Provider-initiated HIV testing in TB clinics
- Patient requested HIV testing in TB clinics
- Mass HIV testing and TB screening campaign

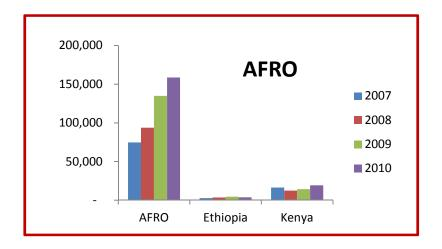
ART* for TB patients: Policy

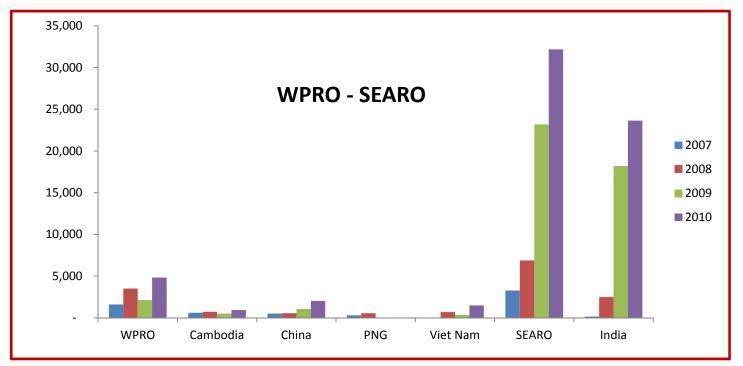
- Start ART in all PLHIV with active TB, irrespective of CD4 count
- Start TB treatment first, followed by ART as soon as possible within first 8 weeks
- If CD4<50, start as a matter of emergency within first 2 weeks of TB treatment

*ART= HIV Antiretroviral Therapy

Progress of ART for TB patients







ART for TB Patients —Select Regions

REGION	2004 PERCENT 2010 PERCENT Of TB on ART		
GLOBAL	22%	46%	
WPRO	3%	41%	
SEARO	0	57%	
AFRO	13%	42%	

ART for TB Patients Scale Up

- ART is most essential intervention to reduce mortality from TB in HIV patients
- More complex than HIV testing
- Requires ready access to ART for TB patients
- Best approach in HIV low prevalence countries not established

STRATEGIES

- Integration of TB and HIV services in "one-stop" clinic (South Africa, Lesotho, Uganda)
- Decentralization of ART in TB clinics (Zambia, Kenya)

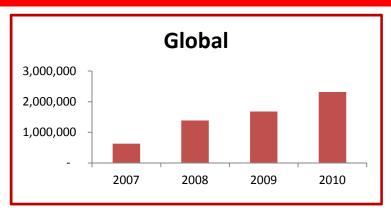
TB screening among PLHIV:Policy

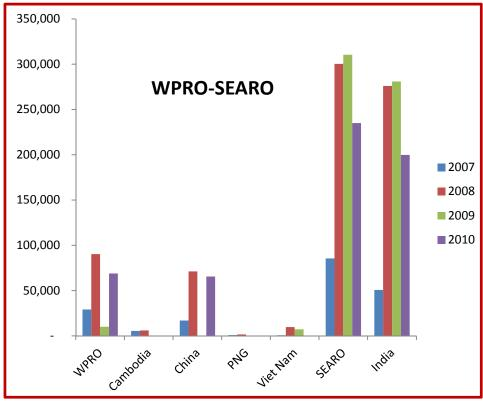
 Adults and adolescents living with HIV should be screened for TB with a clinical algorithm that relies on 4 symptoms: current cough, fever, weight loss and night sweats

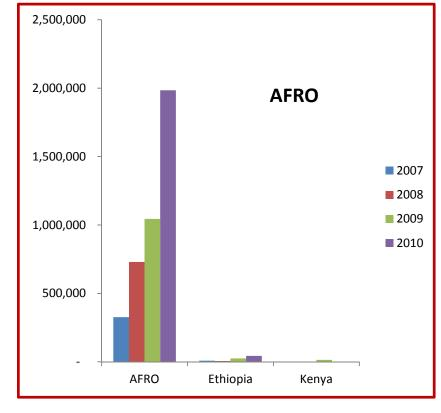
 In children, the algorithm includes poor weight gain, fever, current cough or contact history with a TB case

Global Plan 2015 targets: 100% of PLHIV enrolled in HIV and PMTCT care

Progress of TB screening among PLHIV







TB Screening for HIV Patients — Select Regions

REGION	2004 Number of PLHIV screened for TB	2010 Number of PLHIV screened for TB
GLOBAL	97,700	2,316,000
WPRO	7,100	69,000
SEARO	0	235,000
AFRO	61,000	1,985,000

Global Plan 2015 targets: 100% of notified TB patients

TB screening for PLHIV Scale Up

- Responsibility of HIV care programs to include TB screening in HIV care package
- Greatest challenges are a) limitations of diagnostics
 b) access to new diagnostics
- Nevertheless, HIV programs must screen and treat for TB when suspected

STRATEGIES

- HIV care programs with integrated TB screening incorporated into standard patient flow
- HIV programs with on site diagnostic facilities and mechanisms to rapdily implement TB results

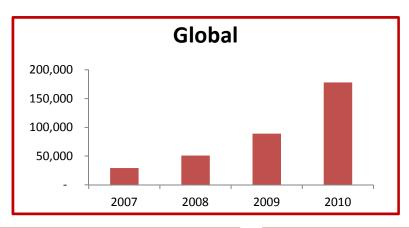
IPT among PLHIV:Policy

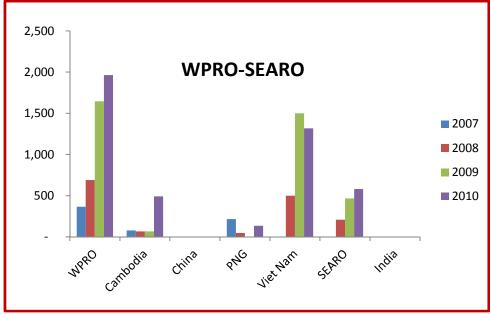
 Adults and adolescents living with HIV who do not report any of current cough, fever, weight loss or night sweats are unlikely to have active TB and should be offered at least 6 months of IPT

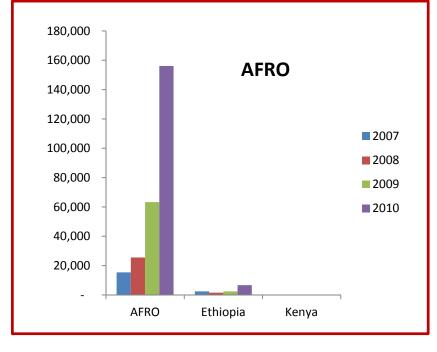
 Children living with HIV (<12 months) who do not have any of poor weight gain, fever, current cough or a contact with TB case are unlikely to have active TB and should be offered at least 6 months of IPT

Global Plan 2015 targets: 100% of eligible PLHIV enrolled in care

Progress of IPT among PLHIV







IPT for PLHIV- Select Regions

REGION	2004 Number of PLHIV with IPT	2010 Number of PLHIV With IPT	
GLOBAL	12,000	178,200	
WPRO	0	2,000	
SEARO	0	580	
AFRO	12,000	156,100	

Global Plan 2015 targets: 100% of notified TB patients

IPT for PLHIV Scale Up

- Some countries still have policy unsupportive for IPT— these need to be changed
- Responsibility of HIV care programs to implement IPT
- Ruling out TB is a challenge but data support simple "streamlined assessment" to rule out active TB and start IPT

IPT streamlined assesment

- Use of simple clinical algorithm based on 4 symptoms: current cough, fever, weight loss or night sweats
- TST not a mandatory requirement:

EARLY RESULTS

South Africa: Linked to mass HIV testing campaign, from 25,583 in 2009 to 124,049 in 2010

Cambodia: from 66 in 2009 to 491 in 2010

Ethiopia: from 2,403 in 2009 to 6,636 in 2010

ART for TB prevention

 HPTN 052: significant reduction in AIDS PTB at CD4>350 compared to CD4<250

 Observational & RCT data: reduction in individual risk by 54% to 92%

 Meta-analysis*: reduction of TB risk by 65% at any CD4 count

^{*} Suthar AB et al, submitted for publication

2010 and the Way Forward to 100% Targets

REDUCE MORTALITY

PREVENT TB

HIV Testing *

Antiretroviral Therapy *

Intensified TB Case Finding * Isoniazid Preventive Therapy*

ART for Prevention

Country Policy, Infection Control, Diagnostics

*Global Plan 2015 targets: 100%

Challenges

- Low buy-in from HIV programmes
- TB programs overwhelmed with current volume
- Country policies that go against targets e.g.
 IPT
- Marginalized populations: TB and HIV dual epidemic among IDUs and in prisons
- Convergence with MDR-TB epidemic

Conclusions: We need to accelerate progress to meet goals

- Significant implementation since HIV/TB Policy
- Different regions with different success rates and different challenges
- Insufficient progress in all regions to meet 2015 targets
- Tools exist to meet goals we need smart strategies
- Political will, tailored approaches, community will be key to success

China TB prevalence halved and mortality reduced by 78% 1990-2010

Extra Slides

TB/HIV Working Group Core group Meeting

Beijing, November 7-9th 2011

The 12 points policy package: What's new?

A. Establish the mechanisms for integrated TB & HIV services

- 1. Set up or strengthen a TB/HIV coordinating body effective at all levels
- 2. Conduct HIV and TB surveillance among TB and HIV patients respectively
- 3. Carry out joint TB/HIV planning
- 4. Conduct monitoring and evaluation

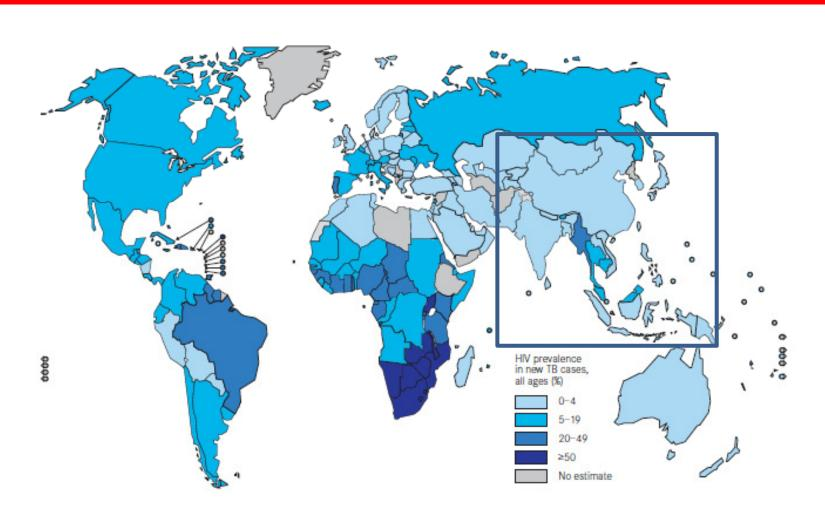
B. Decrease the burden of TB in PLHIV and early initiation of ART (the *Three Is for HIV/TB*)

- 5. Intensify TB case finding and ensure quality TB treatment
- 6. Introduce TB prevention with IPT and ART
- 7. Infection control for TB in health care and congregate settings ensured

C. Decrease the burden of HIV in patients with presumptive and diagnosed TB

- 8. Provide HIV testing & counselling to patients with presumptive and diagnosed TB
- 9. Introduce HIV preventive methods patients with presumptive and diagnosed TB
- 10. Provide CPT for TB patients living with HIV
- 11. Ensure HIV prevention, treatment & care for TB patients living with HIV
- 12. Provide Antiretroviral therapy to TB patients living with HIV

Estimated HIV prevalence in new TB cases, 2010





HIV testing and treatment, 2010

	Tested for HIV, thousands (%)	% of tested TB patients HIV-positive	% of identified HIV positive TB patients on CPT	% of identified HIV positive TB patients on ART
Global	2100 (34%)	23	77	46
WPRO	250 (19%)	4.8	55	41
Cambodia	32 (77%)	6.6	64	45
China	150 (16%)	3.1	-	45
PNG	1.1 (7.6%)	12	-	-
Viet Nam	42 (43%)	8.3	62	43
SEARO	540 (23%)	9.5	87	57
India	480 (32%)	8.6	90	57
AFRO	880 (59%)	44	76	42
Ethiopia	67 (43%)	15	69	39
Kenya	97 (91%)	41	100	48

Infection Control





- Implementation of proper IC measures crucial throughout health facilities in high TB burden settings
- 46 out of 63 TB/HIV priority countries reporting having an IC plan in health facilities providing services to PLHIV in 2010

Global Plan 2015 targets: all TB/HIV priority countries with a plan for IC in health facilities providing services to PLHIV